

# Equity Index Investing Is Not Simple

Cognizant Wealth Advisors

© 2025 Cognizant Wealth Advisors All rights reserved. No part of this document may be reproduced or distributed without prior written approval.




#### What is an equity index?

Russell 3000® Index 3,000 largest U.S. stocks	Russell 1000® Index 92% of Russell 3000® Index	Russell Top 200® Index 63% of Russell	Russell Top 50 <sup>®</sup> Mega Cap Index		S&P 500 Index 76% of U.S. market cap		
98% of U.S. equity market cap Largest \$422.1 B		3000® Index	38% of the Russell 3000® Index	Dow Jones Industrial Average 21% of U.S	\$422.1 B Smallest \$2.3 B		
Smallest \$128.9 M \$69.3 B				market cap Largest \$402.3 B Smallest \$9.1 B			
\$19.6 B							
\$6.7 B		Russell Midcap® Index 29% of Russell			_	S&P 400 Index	
\$2.6 B		3000® Index	Russell 2500* Index 19% of the			7% of U.S. market cap Largest \$17.8 B Smallest	S&P 600 Index 3% of U.S. market cap
\$595.5 M	5.5 M Russell 2000 <sup>®</sup> Index		Russell 3000® Index			\$542.8 M	Largest \$6.3 B Smallest
\$128.9 M	8% of Russell 3000® Index	Russell Microcap® Index					\$92.1 M



#### Why use equity indices?

Because it's impossible to pick winning stocks.



Can you identify the best performing stocks of 2024?



#### Best performing stocks of 2024

Best 2024 Performers: Current Russell 3000 Members									
			Market		YTD %				
Ticker	Name	GICS Sector	Cap (\$ bn)	Price (\$)	Change				
WGS	GeneDX	Health Care	2.10	75.63	2684.73				
RGTI	Rigetti Computing	Tech	4.76	16.25	1626.06				
SEZL	Sezzle	Financials	1.43	251.00	1142.69				
DAVE	Dave	Financials	1.21	86.25	1026.54				
SOUN	SoundHound AI	Tech	8.39	20.45	969.81				
QBTS	D-Wave Quantum	Tech	2.10	8.79	956.70				
APP	AppLovin	Tech	118.63	320.77	741.61				
LUNR	Intuitive Machines	Industrials	2.88	17.70	641.29				
ROOT	Root	Financials	1.11	72.12	600.29				
SMMT	Summit Therapeutics	Health Care	13.19	17.59	585.44				
RDW	Redwire	Industrials	1.17	16.89	519.30				
REAL	RealReal	Cons. Discret.	1.23	11.03	456.22				
SMR	NuScale Power	Industrials	4.65	17.65	453.50				
CADL	<b>Candel Therapeutics</b>	Health Care	0.33	8.38	440.82				
INOD	Innodata	Industrials	1.22	39.48	417.08				
JANX	Janux Therapeutics	Health Care	3.07	52.72	389.28				
MSTR	MicroStrategy	Tech	74.36	295.01	379.66				
RKLB	Rocket Lab	Industrials	13.16	25.45	375.95				
BYRN	Byrna Technologies	Industrials	0.68	28.97	373.24				
PLTR	Palantir Technologies	Tech	175.76	76.70	349.50				



### Why can't you pick winning stocks?

Example: XYZ Company Price/Earnings (P/E) Ratio is 15 (\$90 price / \$6 million earnings / 1 million shares)

How much profit will  
the company earn in  
the future? 
$$\frac{90}{6} = 15 \leftarrow$$
 What multiple will  
investors pay for a dollar  
of profit in the future?

How can you predict either of these one year from now?



#### Very few stocks have positive returns

The best-performing four percent of listed companies explain the [total] net gain for the entire U.S. stock market since 1926...The results help to explain why poorly-diversified active strategies most often underperform market averages.

--Hendrik Bessembinder 2018 Professor of Finance Arizona State University

#### It's extremely difficult to find the few winners




#### Choosing an index is also challenging



US Small Cap Indices Annual Return (%)

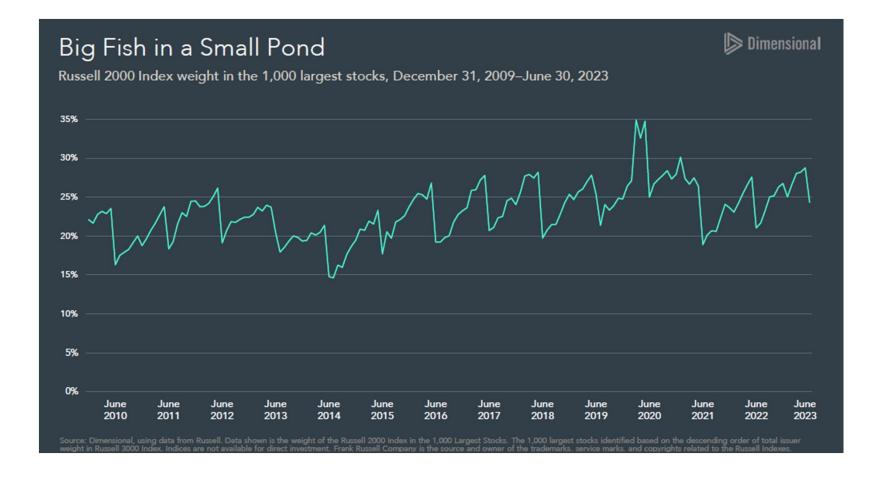




© 2025 Cognizant Wealth Advisors All rights reserved. No part of this document may be reproduced or distributed without prior written approval.

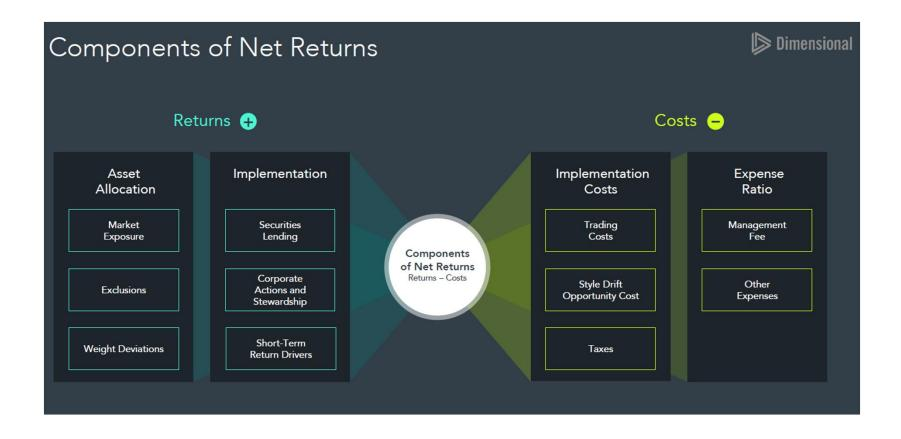


#### Indices don't always match their names





#### Which factors impact index returns?





#### What is index reconstitution?

- Updating the components of the index to reflect changes in market cap and other factors based on index methodology criteria
- Generally occurs on a scheduled basis
  - S&P Dow Jones: 3<sup>rd</sup> Friday of each quarter
  - MSCI: last day in Feb, May, Aug, Nov
  - Russell: last day of June



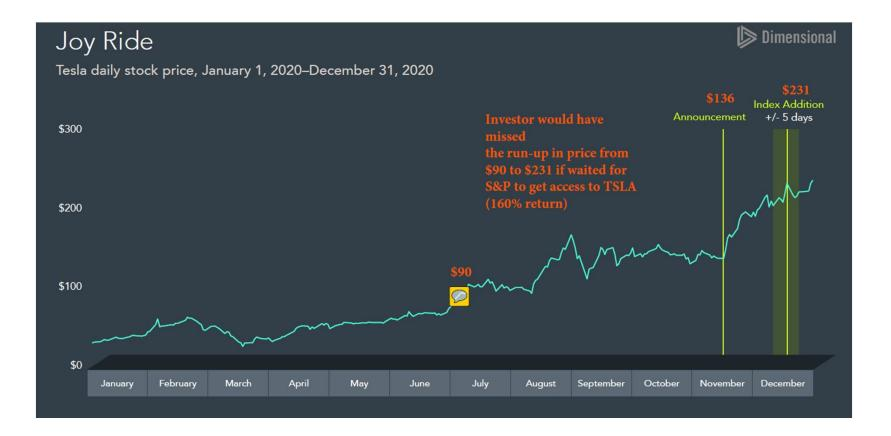
#### Reconstitution can impact pricing

Price Pressure into Closing Auction on Reconstitution Days and Overnight Price Reversal after Reconstitution, 2019–2023





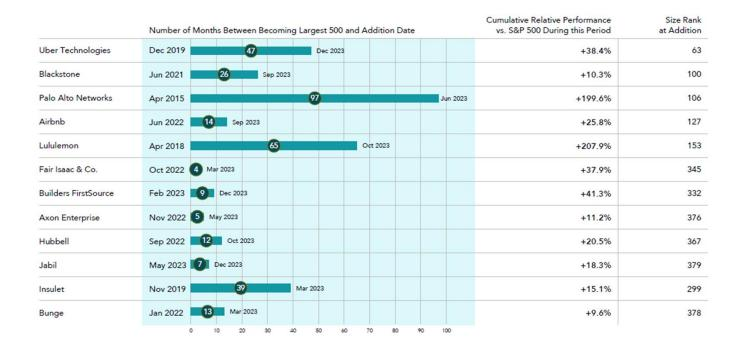
#### Reconstitution can impact pricing





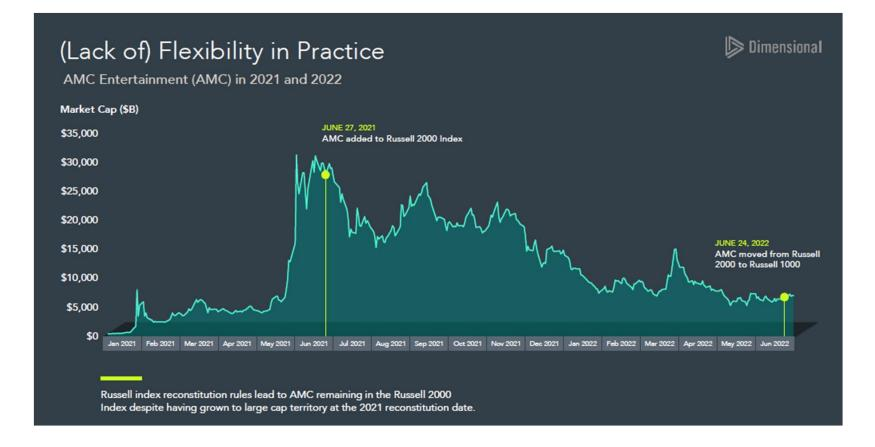
#### Reconstitution can impact pricing

#### Waiting Room: S&P 500 Additions in 2023





#### Reconstitution can cause misplacement





## Challenges with equity index investing

- What are you trying to accomplish?
- How to choose the right index
- How to choose the right mutual fund/ETF
- When to make purchases & sales

Making the right decisions requires knowledge and planning.



#### Additional questions?

#### Contact Artie Green or Sheetal Bagde <u>info@CognizantWealth.com</u> 650-209-4062

Note: The information shown in this presentation is for illustrative purposes only. Cognizant Wealth Advisors, LLC ("Cognizant") is a dba of Perigon Wealth Management, LLC ("Perigon"). All advisory services are provided by Perigon, a federally registered investment advisor. For additional disclosures, please visit www.perigonwealth.com. Important disclosure information is also available at: https://adviserinfo.sec.gov/firm/summary/131037 and https://www.investor.gov/CRS.